Fishergate School Printed Handwriting: Letter formation

All small letters begin 'Start in the middle...' except b, f, h, k, I and t which begin 'Start tall...'

middle, go round middle, go



Start in the

middle. Go

round, join it up,



Start at the top,

go down, back

up halfway and

round.



Start in the

and flick.



Start in the

round, join it up,

then up to the

top, back down



Start in the

a flick.

middle, curl up

like a snail, then

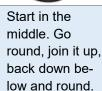


go round, down

round. Pen off

below and

and cross.





Start at the top, go down, back up to halfway, over, go down and flick.



Start in the

middle, go down

and flick. Pen off

and dot.





Start at the top,

go down, back

up halfway, go

flick.

around, out and



flick.



Start in the

middle, go

down, back up

and over, up

flick.

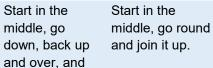
and over, and

and flick.





flick.





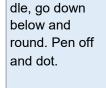
Start in the middle, go down below, back up and round.



Start in the middle. Go round, join it up, back down below and flick.



Start in the middle, go down, back up and flick.



Start in the mid-





Start at the top,

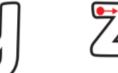
go down and

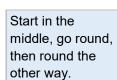












Start at the top, go down and flick. Pen off and cross.

Start in the around, up, down and up. and flick.

Start in the middle. Go down. middle. Go down

Start in the middle. Go down and up. Go down and up again.

Start at the bottom, diagonally up. Pen off. And diagonally down.

Start in the middle. Go down. around, up, down below and round. across again.

Start in the middle. Go across, down and