## Fishergate School Cursive Handwriting: Letter formation

Remind the children where there is an ascender/descender

All small letters begin 'Start on the line...' except x and z'



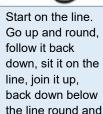






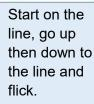


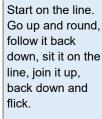


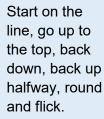




Start on the line, go up to the top, back down, back up to halfway, over, down and flick .







Start on the line. Go up and round, follow it back down, sit it on the line and flick.

Start on the line. Go up and round, follow it back down, sit it on the line, join it up, back down and flick.

Start on the line, curl like a snail, sit it on the line and flick.

Start on the line. go up and round, follow it back down below the line round and through.

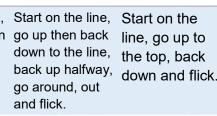






Start on the line. go up then down below the line. round, and

through.



line, go up to the top, back

Start on the line. go up then down, back up and over, up and over again

Start on the line, go down, back up and over, and flick. Start on the line. Go up and round, follow it back down, sit it on the line, join it up and flick at the top.

Start on the line. go up then down below, back up, round, sit it on the line and flick. Start on the line. Go up and round, follow it back down, sit it on the line, join it up, back down below and flick.

Start on the line, go up and down, back up, under and flick.

















Start on the line, go up and round, then follow it back down round the other way, round again and flick.

Start on the line, go up to the top, then back down to the line and flick. Cross in the middle.

Start on the line. Go up, then down. around, up, down and flick.

Start on the line. Go up and then diagonally down to the line, diagonally up and flick.

Start on the line. Go up and then diagonally down to the line, diagonally up, back up, back down and flick.

Start on the line. Diagonally up. Pen off. Diagonally down.

Start on the line. Go up, then down, around, up, down below and flick.

Start in the middle. Go across, down and across again.